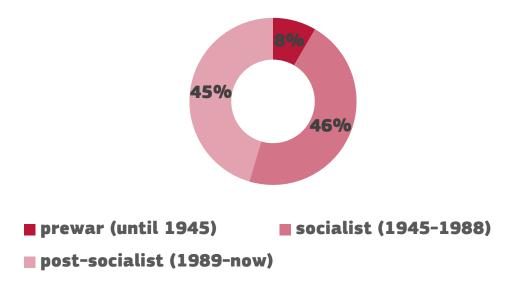
# In Warsaw there are one million apartments in 88 thousand inhabited buildings

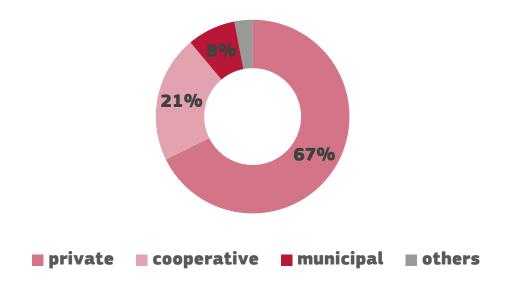


## Building age of Warsaw housing stock



Almost **92%** of the apartments were built after the war

#### **Ownership structure**



Two out of three apartments are privately owned



### Almost 8% of the population in Warsaw resides in municipal apartments:

- 1,886 municipal buildings in Warsaw (and 81,000 municipal apartments also in other buildings)
- 166,000 thousand people in municipal apartments
- Since 2007, the decline of the number of municipal housing stock from 100k due to sales,
  reprivatization and demolitions
- Praga: an Eastern Vistula bank district with a high concentration of municipal buildings





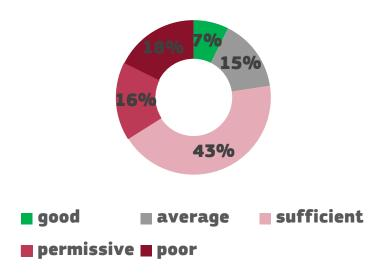




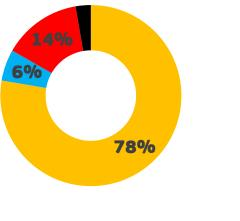
#### Warsaw municipal buildings require energy renovations











77% of municipal housing buildings are in poor, permissive or at least sufficient technical condition

- advanced age of the buildings
- wartime destruction and post-war

Individual sources heat 17% of municipal housing apartments

- high electric heating costs for people with low incomes
- fire safety and air quality challenges:







#### **Workshop: Large City Office Simulation**

- We kindly request each bureau to provide us with their approach to renovating
  - 15% of the housing stock in the city, starting from the worst performing stock OR the entire municipal stock.
- To facilitate this, we have prepared questions for each department to address.
- Please answer the questions on the scope of the intervention, the implementation system and the criteria.
  - Department of Social Policy responsible for social support and safety nets
  - Department of Housing responsible for housing management
  - Department of Climate Policy responsible for decarbonisation and air quality
  - Department of Infrastructure responsible for energy and heating networks





Department of Strategy responsible for everyll long town

Renovation challenges in Warsaw are not distributed evenly



energy poverty hotspots



coal stoves in municipal buildings\*



urban renewal area

household average incomes





below city median Own elaboration based on Statistics Poland, City Office of Warsaw data and C40 report on energy poverty in Warsaw (2022) \*

